

Hydraulics Engineering

Engr. Fawad Ahmad Lecturer Civil Engineering Department Igra National University Peshawar

Module #2(a)

Pipes:-

A pipe is a closed channel (generally of Circular Section) which is used for Carrying Huids under pressure. The Huid Completely Fills the cross-section of the pipe. When the pipe is partially 7:11 of liquid, it then behaves like an open channel.

Loss of Head due to Friction in Pipe:

When the water is Howing in apipe, it experiences Some resistance to its motion, whose effect is to reduce the velocity and ultimately loss of head. An emperical formula for the loss of head due to Friction was derived by Henry Darry.

The loss of head due to friction according to Darry is;

hf = 4flv²
2gd.

f= Darcy's Coefficient.

l= length of pipe.

V= Mean velocity of liquid in pipe

d= Diameter of pipe.

Scanned by CamScanner

Problem:

Find the loss of head due to Priction in a pipe of soomm diameter and 1.5 km Long - The velocity of water in the pipe is 1 m/sec Take Coefficient Priction as 0.005.

Given data:

$$dia = d = 500mm = 0.5m$$

 $l = 1.5 km = 1500m$
 $V = 1m/sec$
 $f = 0.005$.

Required data:

Solution

As we know that hf =
$$4 f l u^2$$

$$2gd$$

$$hf = 4 \times 0.005 \times 1500 \times (1)^2$$

$$2 \times 9.81 \times 0.5$$

$$hf = 3.01 m$$

Loss of head due to friction is 3.01 m.

The major loss of head or energy is due to friction - The minor loss of head includes the following cases:

Losses of head due to sudden Enlargement $he = \left(1 - \frac{A_1}{A_2}\right)^2 \frac{\left(v_1^2 - v_2\right)^2}{2g}$

Problem: The diameter of a water pipe is Suddenly enlarged from 350mm to 700mm. The rate of flow through it is 0.25 m³/sec. and the pressure in the smaller pipe is 7.5N/m.

Calculate:

a) The loss of head in the enlargement.

(b) the power lost due to enlargement

(c) the pressure in the larger pipe if the pipe line is horizontal.

Given data:

PI=7.5N/m2. di= 350mm= 6.35m.

 $A_1 = \frac{\pi}{4} d^2 = \frac{3.14}{4} \times (6.35)^2$

dz = 700mm = 0.70m

 $A_{2} = \frac{\pi}{4} d^{2} = \frac{3.14}{4} \times (0.70)^{2}$

Az= 0.385 m²

$$Q = 0.25 \text{m}^3$$
 Sec.

$$V = \frac{Q}{A}$$
.

$$V_1 = \frac{Q}{A_1} = \frac{0.25}{0.0961}$$

$$V_2 = \frac{Q}{A_2} = \frac{0.25}{0.385}$$

(a) Head loss due to Sudden enlargement
$$he = \left(1 - \frac{A_1}{A_2}\right)^2 \left(\frac{V_1^2 - V_2}{A_2}\right)^2$$

he =
$$\left(1 - \frac{0.0961}{0.385}\right)^2 \frac{2g}{(a.6 - 0.64)^2}$$

$$he = (6.75)^2 \frac{(1.96)^2}{2x9.81}$$

$$he = 0.5625 \times \frac{3.84}{19.62}$$

(b) Power Loss due to Sudden enlargement
$$P = \int g \, Qhe$$

$$P = 1000 \times 9.81 \times 0.25 \times 0.11$$

$$P = 269.78 \, W$$

(c) The pressure in the larger pipe - if the pipe line is horizontal.

Apply Bernoulli equation.

$$\frac{\rho_1}{\rho_g} + \frac{v_1^2}{2g} = \frac{\rho_2}{\rho_g} + \frac{v_2^2}{2g} + he.$$

$$\frac{7.5}{1000 \times 9.81} + \frac{2.6^{2}}{2 \times 9.81} = \frac{P^{2}}{1000 \times 9.81} + \frac{(6.64)^{2}}{2 \times 9.81} + 0.11$$

$$0.000764 + 0.3445 = \frac{\rho_2}{9810} + 0.02153 + 0.11$$

$$0.345264 = \frac{P_2}{9810} + 0.02153 + 0.11.$$

$$0.345264 - 0.02153 - 0.11 = \frac{P_2}{9810}$$

$$0.213734 = \frac{P2}{9810}$$

$$P2 = 0.213731 \times 9810$$

$$P2 = 2096.73 N/m^{2}$$

$$h_{c} = \frac{V_{2}^{2}}{2g} \left[\frac{1}{c_{c}} - 1 \right]^{2}$$

$$C_{c} = Coefficient of Contraction.$$

Problem:-

Water Howing through Pipe of diameter 1050 mm after Sudden Contraction of Pipe with dia 460 mm - Rate of flow in Larger pipe is 0.80 m/sec - Consider flow rate as Constant.

(a) Loss of head due to Sudden Contraction.

Take Coefficient of Contraction = 0.90.

Given data:- $d_1 = 1050 \text{mm} = 1.05 \text{m}$. $d_2 = 460 \text{mm} = 0.46 \text{m}$.

$$A_1 = \frac{\pi}{4} d_1^2 = \frac{3.14}{4} \times (1.05)^2 = 0.785 \times 1.1025$$

$$A_1 = 0.865 \text{ m}^{\frac{1}{2}}$$

$$A_{2} = \frac{\pi}{4} d_{2}^{2} = \frac{3.14}{4} (0.46)^{2} = 0.785 \times 0.2116$$

$$A_{2} = 0.166 \text{ m}^{2}$$

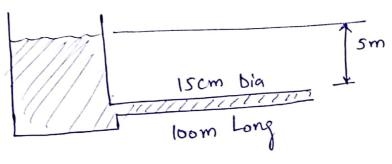
As given in problem.

$$\Phi_{1} = \Phi_{2} = \Phi$$

$$\nabla_{1} = \Phi_{2} = \Phi_{3} = \Phi_{4} = \Phi_{4} = \Phi_{4} = \Phi_{5} =$$

General problems

De water is discharged from a tank maintained a constant head of 5m above the exit of straight pipe loom long, 15cm diameter. Estimate the vate of flow if the friction Estimate the vate of flow if the friction Coefficient for the pipe is given as o. of



Solution1-

As
$$hf = \frac{4 f l v^2}{2g d}$$

$$5 = \frac{4 \times 0.01 \times 100 \times V^2}{2 \times 9.81 \times 0.15}$$

$$S = \frac{4}{2.943} \times V^2$$

$$\sqrt{V^2} = \sqrt{6.796}$$

$$Q = AV$$

$$Q = \frac{\pi}{4} (0.15)^2 \times 2.61$$

$$Q = 0.785 \times (0.15)^2 \times 2.61$$

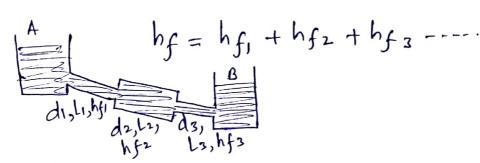
$$Q = 0.046 \, \text{m}^3 / \text{sec}.$$

Loss of head at the inlet of apipe $hi = 0.5 \times \frac{V_i^2}{29}$

Loss of head at the outlet of pipe $h_0 = \frac{V^2}{2g}$

Pipe in Series:-

If a pipe line is joined to one or more pipe line in Continuation directly or indirectly these are Said to constitute pipes in Series. $Q = Q_1 = Q_2 = Q_3$



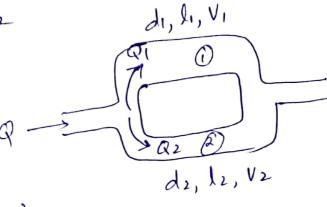
Pipes in parallel:-

The rate of discharge in the main pipe is equal to the Sum of discharges in each of the parallel pipes.

The loss of head in

each pipe.

 $\frac{hf_1 = hf_2}{4 f_1 l_1 v_1^2} = \frac{4 f_2 l_2 v_2^2}{2gd_2}$



Flow through Nozzle at the end of apipe

A mozzle is tapening moult piece which is Filted to the end of a water pipe line to discharge water at a high velocity.

The diameter of nozzle (d) for maximum transmission of power is given by.

$$d = \left[\frac{D_s}{8fl}\right]_{\chi_4}$$

D= Diameter of Pipe f= Darcy's Coefficient of friction of Pipe l= Length of Pipe.