



MAKING GREAT PRESENTATIONS

Unit 4 Are you communicating effectively?



Raise your hand if you feel comfortable public speaking?






What are some reasons presentations fail?



POSSIBLE ANSWERS

- Not prepared
- ➤ Poor delivery
- ➤ Bad presentation design
- ➤ Not relating to audience
- ➤ Poor content preparation
- ➤ Unrealistic expectations







How can I make a better presentation?



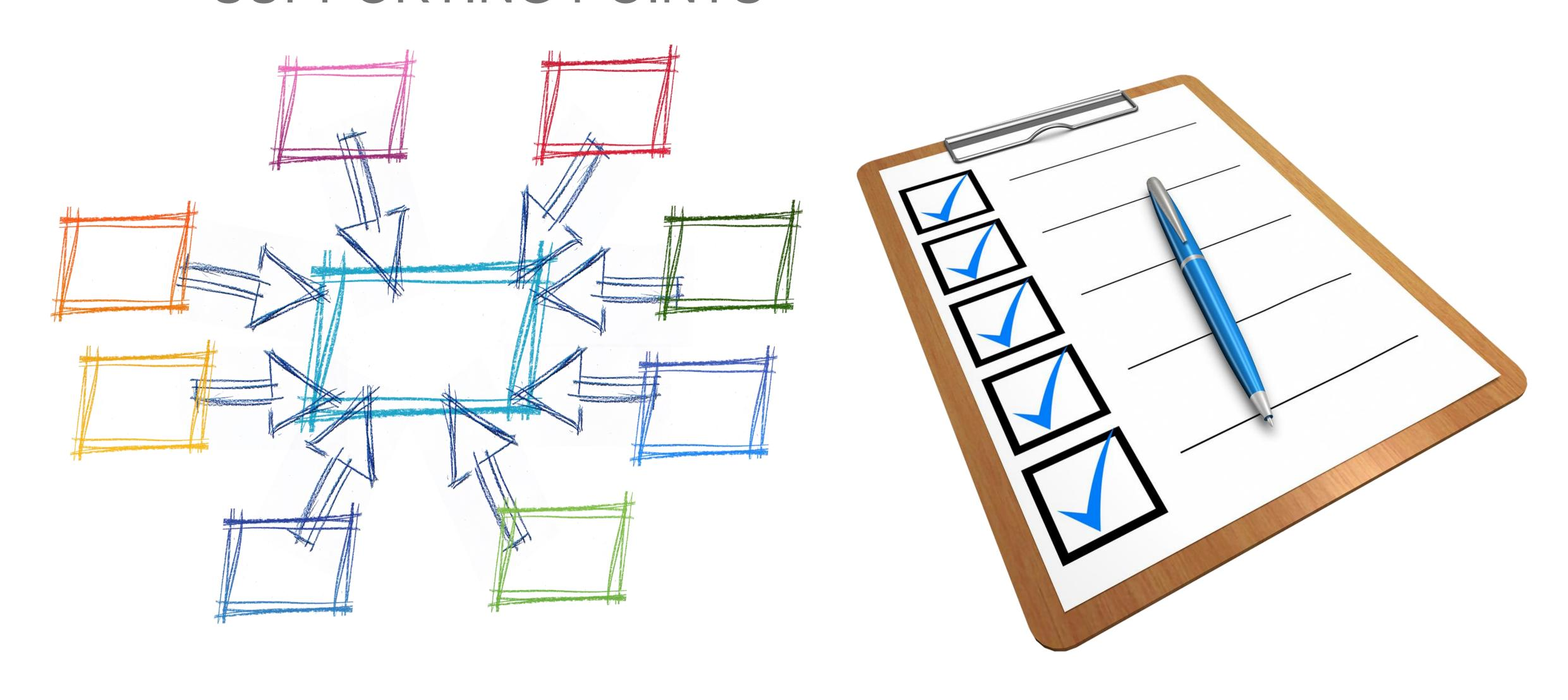
STEP 1 IDENTIFY YOUR PURPOSE



STEP 2 DO YOUR RESEARCH




STEP 3 CHOOSE YOUR MAIN FOCUS AND SUPPORTING POINTS



TIPS FOR FOCUSING ON THE MAIN IDEA


- ➤ Focus on one major idea for your talk.
- ➤ Build your points around it.
- ➤ Stimulate your listeners curiosity and interest.
- ➤ Build your idea out of concepts your listeners already understand.
- ➤ Use metaphors and stories that your audience can relate to.
- ➤ Make your idea worth sharing.





ASK YOURSELF A FEW QUESTIONS

- ➤ Does my audience already know about this topic? If not, is it important for them to know this?
- ➤ How can I approach this topic in a way that will make it interesting? Why will this audience care?
- ➤ What stories, examples, or metaphors will help bring this idea to life?
- ➤ What will help drive this audience to share this idea or take action on it?




STEP 4 CREATE AN OUTLINE



SHORT PRESENTATION OUTLINE

- ➤ Introduction
- ➤ First point
- Second point
- ➤ Third point
- ➤ Conclusion



Introduction

1st point


2nd point

3rd point

Conclusion

LONG PRESENTATION OUTLINE

- ➤ Introduction
- ➤ First main point
- ➤ Support for point
- ➤ Break
- ➤ Second main point
- ➤ Support for point
- ➤ Video
- ➤ Third main point
- Support for point
- ➤ Questions and answers
- ➤ Conclusion



Introduction

1st main point

Support for point

Break

2nd main point

Support for point

Video

Support for point

Q&A

Conclusion