Congestion Control in Wireless Sensor and 6LoWPAN Networks: Toward the Internet of Things

Sheeraz Ahmed Department of Computer Science, IQRA National University, Peshawar, Pakistan <u>sheerazahmed306@gmail.com</u>

Sheeraz Ahmed Department of Computer Science, IQRA National University, Peshawar, Pakistan <u>sheerazahmed306@gmail.com</u>

Sheeraz Ahmed Department of Computer Science, IQRA National University, Peshawar, Pakistan <u>sheerazahmed306@gmail.com</u>

Abstract- The Internet of Things (IoT) is the subsequent massive mission For Group Study in which IPV6 exceeds small voltage Wi-Fi particular place neighborhood (6LoWPAN) is a main field of IoT protocol stack. The IETF ROLL and 6LoWPAN have lately been operating organizations have built modern directly base IP 6LoWPAN networking standards to reduce its difficulties low Memory connections, restricted procedure capacities, And restricted electrical energy generating internet sensor nodes. Strong on 6LoWPAN networking neighborhood web site visitor's motives congestion which incredibly degrades neighborhood ordinary Achievement and effect on service quality (QoS) elements Performance, duration, power usage, efficiency and packet distribution for example. Developers also consider and look at a wide range of congestion management mechanisms in Wi-Fi sensor networking (WSNs) and classify them into web page site visitor's Control, aid power and hybrid techniques primarily based on the method used for manipulating congestion. The whole underlines and articles on paper the different variations Congestion between manipulating Processes for WSNs and 6LoWPAN networking and also explaining the suitability and usefulness of 6LoWPAN congestion management schemes for WSN congestion systems.

Index words —Wi-Fi networking with sensors (wsn, 6LoWPAN networking, internet, congestion management, powerful resource regulation, website traffic control, hybrid networking.

Sanaullah Department of Computer Science, IQRA National University, Peshawar, Pakistan <u>sanaullah.amin@gmail.com</u>

Sanaullah Department of Computer Science, IQRA National University, Peshawar, Pakistan sanaullah.amin@gmail.com

Sanaullah Department of Computer Science, IQRA National University, Peshawar, Pakistan <u>sanaullah.amin@gmail.com</u>

I. INTRODUCTION

This (IoT) is seen as next big chance and effort bout the Web lookup population, consumers with technical know-how and organizations[1]. IoT is on the rise framework where is a scope of objects or things like Wi-Fi sensor networking, Radio wave ID (RFID) filters as well as systems close to discipline discussion (NFC) are prepared to Link and work together to achieve those objectives. These matters are linked back to both the Internet capacity sensing state and situation and use real-time information whilst additionally gaining access to historic facts and developed algorithms main And with very effective 'smart' settings (home, workplace, and construction), housing, etc. [2]. An IoT is now massive framework in the range of technologies and exceptional Networkinging like IPv6 over low voltage local Wi-Fi Networkinging (6LoWPAN) are clustered. 6LoWPAN community are called the core community and now a major one segment of the Internet Of Things environment how 6LoWPAN make up a majority of IoT things[3]. 6LoWPAN will be used for the complete integration of WSNs with both the Internet by the place sensor networking which put the stacking the Internet Protocol (IP) into effect, even While initially meant for wireless connections.

This same TCP's / IP design mannequin in WSNs and systems 6LoWPAN, however, has several problems due to the constrained power and buffer capital. TCP contains the configuration and revocation of connectivity pre and post data

is transmitted and UDP no longer has a congestion reduction framework. Thus TCP and UDP are no longer efficient networking for WSNs and 6LoWPAN networkings[1]. Thus, one of the prevalent disorders in WSNs and 6LoWPAN networkings is congestion that induces packet depletion, increased energy usage and reduced throughput.

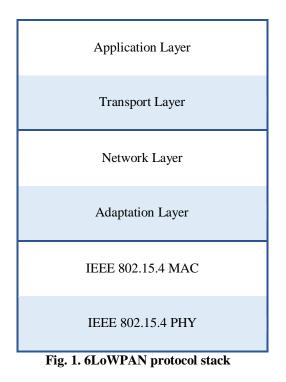
Because Wi-Fi Sensor nodes linked Over the Networking via 6LoWPAN, the implementations arise as Larger for networkings 6LoWPAN, e.g. manufacturing, infrastructure, education, military, climate, logistics, etc. The functions can typically be grouped into 4 categories (i.e., event-driven, persistent, query-dependent, and hybrid applications) focused largely on the information distribution method[5]. Networking traffic is typically small in match-based totally applications and transforms into strong in response to a detected case. Such large information rate packets for congestion purposes and so it is very relevant to focus on congestion management factors. Sensor nodes in non-stop applications regularly send packets to the sink after predetermined time intervals. The sink node sends a question to sensor nodes in query-based applications and they answer the sink question by sending packets. Eventually, the above three types are combined into hybrid applications in the hybrid application form, i.e. sensor nodes ship packets regularly and at the same time ship packets in response to an occurrence as pleasant as submitting a answer to a sink question. In the future, this type of software will be common since To structure the IoT WSNs are built into the Internet. [2]

I. 6LOWPAN PROTOCOL STACK OVERVIEW

6LoWPAN effectively reduces-power, memory, bandwidth, processing capability and cost-compatible IEEE 802.15.4 messages to be delivered. 6LoWPAN offers complete internet aggregation with wireless sensor nodes able to connect Wi-Fi sensor nodes to the Internet allows for a wide range of 6LoWPAN purposes, e.g. Industry, robotics, safety, security, climate, and logistics. The 6LoWPAN protocol involves intensive layers IEEE 802.15.4 (PHY) and medium access control (MAC), 6LoWPAN adaptation layer, networking layer, transport layer , and application layer as shown in Figure 1. In subsequent subsections an evaluation of the 6LoWPAN structural model is given.

A. Application Layer

There IoT uses as much from networking Protocols equally significant for 6LoWPAN[1]. For this part, however, 6LoWPAN is difficult regardless of a low frame scale, limited data size, constrained power, restricted proces capacity, and Shipping intensity. Lately, the The working crew of Has Restricted Environments (CoRE) built a critical utility protocol known as the (CoAP) which is a networking transfer protocol basic entirely on REST[16].



CoAP mannequin contact is equivalent to HTTP's client / server configuration. A CoAP implementation the similar to HTTP request and the use of a Process Address is submitted to a client. The server then sends a Answer Code address. CoAP identifies four forms of messages: Acknowledgement, Conformable, Non-conformable. and Reset. Requests can be carried in ACK messages as well as piggybacked in Conformable and Non-conformable messages and replies can be stored in these. CoAP is used as a two-layer solution, logically: Message layer used message points and the interface request / response layer to manage client requests and server responses.

B. Transport Layer

Two basic communication protocols are commonly utilized in the IP networking stack: the TCP, via UDP. TCP is a dependable byte stream-oriented link protocol, where ACK and retransmission are used to perform reliability. TCP also provides end-to - end modulation of the glide and control turbulence by utilizing the windows moving method. Figure 2 demonstrates the difference managing a glide and regulating congestion [8]. Figure shows the drift manipulate trouble the place low ability and poor receiver disproportionate with the help of a fast transmitting transmitter. Although a small networking of assets becomes congested in the congestion issue due to large offered-load packets throughout the

C. Network Layer

This basic feature including its protocol procedure route the "right" route can meet a goal by means of numerical taxes and target features. A wide variety of IP routing protocols were developed in a range of IETF working groups such as OSPF, IS-IS, AODV, and OLSR, among others. Such routing protocols, however, do not now fulfill the routing criteria for 6LoWPAN networks. as follows [9]:

- Overhead low on packet statistics.
- High overhead routing.
- Minimum computing and memory requirements.
- Snoozing node help thinking about saving energy.

After the adaptation layer has been implemented in the 6LoWPAN architecture, routing / forwarding selections can be made anyway in its community in such as on a layer adaption layer. In 6LoWPAN, usually dividing the routing protocols dual categories: 'mesh-under' and 'route-over'[10].

The adaptation layer must path and forward of packets over more than one hops based entirely on the 6LoWPAN header or IEEE 802.15.4 hyperlink layer address with the mesh-under scheme. During the Pathway-over, everything route decisions are being made throughout the community layers as well as packets is transmitted via IPv6 addresses to the remaining destination.

Previously, 6LoWPAN has developed a range of routing protocols such as HiLow, LOAD, DYMO-low, and RPL. In an affiliation operation with a neighboring computer, Centralized connectivity through 6LoWPAN (HiLow)[11] for a 6LoWPAN gadget using uniquely distributed 16-bit special short tackle.. Every node in HiLow discovers its mum or dad using a broadcast packet to give. When the node encounters a parents node within its range of transmission, they will be mates with that parent node, otherwise they will configure themselves as coordinators. Low reduces the complexity of routing table protection and encourages massive usability. Even so, Low no longer directs healing mechanisms in any direction. 6LoWPAN add missible for vector range on demand (LOAD)[12] is proposed primarily on the basis of the routing protocol ad hoc on demand vector (AODV). With 6LoWPAN computers LOAD using both expanded 64-bit or fast 16-bit addresses. that looks. This has a routing table and a path demand table that would be included in the exploration process of the path. To determine the route from source to destination, LOAD utilizes the good hyperlink (LQI) predictor and the number of hops as connecting devices. This also makes accurate use of the recalled transmission. Like HiLow, LOAD uses a method of travel consultants for the local road repair. The Dynamic MANET of 6LoWPAN (DYMO-low) networking on demand[13] is based entirely on the DYMO routing protocol. On the connection layer, DYMO-low creates a mesh team configuration of 6LoWPAN systems one at. This cannot use one of these a short tackle of 16-bit hyperlink layer or an extended address of IEEE 64-bit. DYMO-low uses Route Request (RREQ), Route Response (RREP), and Route Error (RERR) messages to perform path discovery and maintenance.

D. Adaptation Layer

Task party IETF 6LoWPAN was launched in 2007 is tackle that threats that allowing IPV6 wi-fi connectivity Low-power radio over IEEE 802.15.4 with restricted Energy, Processing power, Memory, etc. gadgets. The 6LoWPAN team member has established new layer called adjustment layer that it positioned in between both networking layer and information hyperlink layer to allow IPV6 messages to be transmitted over an IEEE 802.15.4 connection. There are three main functions to the adaptation layer: compression and reassembly and routing of IPv6 headers, IPv6 fragmentation and. Since the The overhead IEEE 802.15.4 frame is 25 bits without any of the system security (who needs 21 more bytes), 102 bytes without security and 81 bytes with security support are the actual frame dimension at the MAC layer. With a forty-byte IPv6 header as well as an 8-byte UDP header, there's only a 54 byte limit for using payload. Thus, the ipv6 address is so very compressive critical for decreasing overhead header and increasing payload space for the utility. The RFC 6282[15] describes how to efficiently Modulate that headers IPv6 and UDP by using the extended header compression (IPHC) methods and subsequent header compression (NHC) methods. The IEEE 802.15.4 specifies 127 bytes of the most transmission unit (MTU) while IPv6 includes 1280 bytes of packet transmission with MTU. Hence IPv6 fragmentation and reassembly is the subsequent essential feature of the adaptation layer. If The IPv6 packet does not fit into a single collection of IEEE 802.15.four numbers, the packet is broken into fragments where each fragment is transmitted over an IEEE 802.15.4 unmarried device. Reassemble the IPv6 packets and send them to the network layer when all the fragments are obtained at the other end. RFC 4944[16] describes how That ipv6 address is split into such a FRAG1 segment and multiple FRAGN-type segments. FRAG1 includes the compact header IPv6 and portion of the payload, while the resulting FRAGN segments are sent and form the final payload. Aside from two components previous section, the adjustment layer helps forward packet data to the fabricunder routing algorithm inside the 6LoWPAN system.

E. MAC and Physical Layers

IEEE 802.15.4[17] is a conventional popular to specify lowrate physical layer and MAC layer private location wi-fi (LR-WPANs) networks. The general was applied as the top line for separate networks, such as ZigBee, ISA100.11a, Wireless HART, with 6LoWPAN. The IEEE 802.15.4 defines two kinds of devices that could be part of the network; a fullfunction device (FFD); that has complete functionality ranges and can act as a controller, and a decreased-function machine (RFD) which has extra restricted functionalities. The characteristics of the MAC layer are: signal processing, channel control, assured management of the time slot (GTS), body confirmation, and recounted distribution of frames, Association and mergers. The IEEE 802.15.4 consists of two different of channel access to the method: activated - antibeacon, using un-slotted CSMA / CA, activation and deactivation of radio transceivers, modern channel electrical detection. LOI.

When you have several nodes placed Vary in the same transmission at the same time on the different hand Congestion happens where interference causes the packets to be lost. This reduces performance and improves the wide spectrum of re transmission, because extra power is ate up due to packet re transmission. Congestion control in wifi communication is often managed from the approaches and mechanisms used in cable networks [18]. An end-to-end solution in wired networks generally used to hold congestion remarks from the holiday spot that It is your duty to identify congestion from the place source nodes. The congestion exploit process occurs on a source-todestination basis in the end-to - end strategy, as well as the intermediate nodes no longer takes Any steps to relieve pollution. But at the other hand, wireless devices make heavy use of A Jump-by solution-Move method. The hop-by the hop system can work node by node based on location loss healing and congestion notification is performed locally at intermediate nodes that immediately respond to the prevalence of congestion [19]. Since wi-fi links are unstable, it is impractical to assist an end-to - end connection in transmitting packets in wi-fi congestion [20]. The key advantage of the hop-by - hop strategy is also that it leads to problems happening even quicker than the end-to - end system. Thus, most congestion management techniques in WSNs and 6LoWPAN networks use the hop-by - hop method The congestion management mechanism in WSNs and 6LoWPAN networks requires three steps: detecting congestion, notification of congestion, control and mitigation [6] as shown in Figure 2.1) Detection of congestion: this step refers to the process of at high facts fee simultaneously, or whenever a device signals a number of flows across the channel. Overcrowding impacts the optimal supplier parameters (QoS) and the sensor node energy substantially efficiency [5]. In fact, congestion increases the loss of packets;

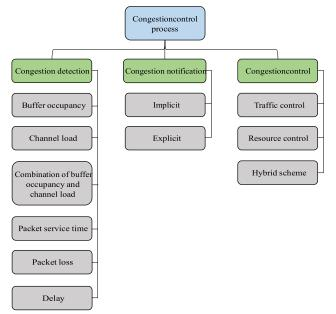


Fig 2: Congestion control steps

- Occupancy buffer: every sensor network also has buffer that uses shop frames until have been sent to the Wi-Fi service. Unless the buffer density reaches a threshold value a congestion warning is issued. The approach to the buffer threshold is a simple, proper confirmation of overcrowding.
- Network load: Measures the packet load of wireless connections. Network load or network disorganization margin is the number of time intervals the network is overloaded with due to successful transmitting or accident for the whole span.
- Buffer occupation and network load combination: this strategy combines the latter two methods and senses congestion both at the buffer node and throughout the wireless route.
- Packet service time: it's really the time interval between the arrival of packets at the MAC layer and their profitable transfer. It is equivalent to one hop delay and covers waiting time for packets at the MAC layer and the transmission time for packets.
- Packet delivery time: the time gap between receiving packets at the MAC layer and distributing them effectively is exactly the same. This is equivalent to one hop latency that involves packet processing times at the MAC layer and transfer times for the packets.
- Delay: it is time for the packet to be generated by the sender before successfully obtaining next hops receiver or factor receiver; Furthermore, where the radio duty duration (RDC) is used on the MAC base, the usage of the extension as an measure of congestion can be mistaken too.
- Some prefer distinguishing between input and output channels.
- Some, such as different components traffic isolation, inter-arrival packets duration, weighted changeover
 - 2) Notification of congestion: when congestion is observed, the nodes congested must alert source nodes that cause congestion in the network. The reports on congestion are delivered indirectly or specifically.
 - Implicit notification: the use of this process, piggyback of the congestion records In a Header Packet of records or in packets of ACK. These techniques prevent the unnecessary dumping of overhead packets into the already congested environment.
 - Congestion control: after the congestion information has been received by the source nodes, measures Congestion within the network will be high and mitigated. Overcrowding is resolved and remedied through two ways of shift in all concentrations
 - Traffic control: This strategy handles congestion by minimizing the amount of packets sent to the network by decreasing source nodes to an appropriate value. Two strategies for tourists

Adaptation rate: Window dependent approach and rate adjusted system technique. A supply node measures the useful bandwidth through window-based solution via a slowly increasing congestion system. The congestion window is lowered significantly when congestion is detected. Another example of this approach is the additive extension mechanism of multiplicative decreases (AIMD), where the congestion length is raised linearly and reduced gradually when congestion occurs. Link nodes look at the scheme dependent on prices and measure the network spectrum. Then the receiving charge is adjusted primarily depending on the calculated spectrum available.

• However, for based on incidents, and time sensitive functions, position packets lift Very important details needs to be transmitted in time; it is not desirable and realistic to lower the precious record price.

• Resource management: An alternate approach called help management is used to stay away from the downside of the traffic engineering scheme. Through this process, when congestion occurs, packets are transmitted via choice of uncongested paths to vacation spot nodes, besides reducing the sending rate. With this scheme the Ratio of parcels distribution is higher than with the method managed by the site visitors.

• Hybrid scheme: Other algorithms mix the Two strategies described above for reducing congestion in the network. The algorithm first looks for uncongested routes to ahead packets by utilizing the support manipulate process. Unless the uncongested pathways are open then it must enforce the resource management mechanism. Else the send level would be decreased by utilizing the site visitor-managed form.

II. OPERATING SYSTEMS AND SIMULATORS FOR WSN AND 6LOWPAN NETWORKS

Selecting a splendid tool to check, analyze , and evaluate a proposed output of an algorithm is very critical. Really tested furnish a better choice in practical conditions and situations to study the conduct of the proposed algorithmTinyOS, Contiki OS, as well as RIOS OS are a remarkable preference for looking at and evaluating the methods proposed as they are real, widely used working systems that support the 6LoWPAN protocol stack and IoTHowever, it is a costly , time-consuming and debugging challenge to try out and evaluate via an actual testbed. Simulators are therefore precise choices which provide reliable, low-cost, scalable, time-limited and easy-to-implement tools. Selecting a simulator which supports the 6LoWPAN protocol stack and the IoT is crucial. Whereas TOSSIM, Cooja and ns-3 are appropriate choices when designing, creating and implementing algorithms

TOSSIM and Cooja are often regarded as emulators running the same code on real motes[41].

Operating systems, simulations, and simulators are excellent tools for evaluating the efficiency of the algorithms and mechanisms proposed. There are plenty of actual running systems and simulation - based The WSN guide and 6LoWPAN protocol including TinyOS, Contiki OS, TOSSIM, Cooja, ns2, ns-3, Prowler, OPNET and OMNET++ as shown in Figure 3 below is a brief description of such operating systems and simulation software used mostly by research to figure out the overall efficiency of congestion management algorithms in WSNs and 6LoWPAN networks.

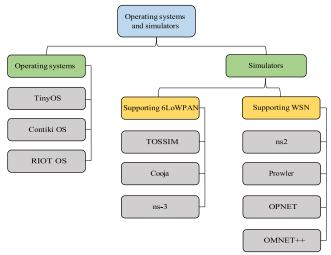


Fig. 3 Simulators for WSN and 6LoWPAN

A. Traffic Control Algorithms

This article discusses congestion management strategies that are largely focused on visitors exploiting the position where the source visitor rate is changed to reduce the number of packets delivered into the environment and can thus alleviate congestion.

In [22], the proposed congestion manipulate algorithm called Congestion Detection and Avoidance (CODA) proposed by Wan et al. The suggested technique consists of three processes: detection of congestion based on the receiver, Open-loop hop-by - hop overpressure, including closed-loop multi sensor control. CODA detects congestion by contrasting ancient and modern stream filling conditions with the gap utilization at each processor.

Whenever a device causes saturation it sends backpressure messages that have been transmitted upstream to source. — The node receives a backpressure alert; it decides whether or not to retransmit the packet, depending primarily on its local area network requirements.

TABLE I TRAFFIC CONTROL ALGORITHMS IN WSNS

Algorithm	Congestion detection	Congestion notification	Application type	Implementation/ (Number of nodes)	Evaluation metrics	Compared with
[22]	Buffer occupancy and channel load	Explicit	Event-based	Simulation and real experiments (TinyOS)/ (30 – 120 nodes)	Energy tax and fidelity Penalty	No CC and Open- loop CC
[23]	Buffer occupancy	Implicit	Event-based	Simulation (ns2) and analytical/ (–)	Normalized reliability and power consumption	
[27]	Buffer occupancy	Implicit	Event-based and continuous	Real experiments (TinyOS)/ (55 nodes)	Throughput, fairness, latency, drop rate, and efficiency	No CC, occupancy, channel sampling, rate limiting, and occupancy+Delay
[35]	Weighted moving average of queue length	Explicit	Continuous	Real experiments (TinyOS)/ (40 nodes)	Throughput and Instantaneous queue size	
[26]	Packet service time / packet inter- arrival time	Implicit	Event-based and continuous	Simulation/ (7 nodes)	Normalized throughput, queue length, and fairness	CCF [42]
[43]	Buffer occupancy	Implicit		Simulation (ns2 and MATLAB)/ (10 nodes)	Throughput, queue level, and delay	CODA [22]
[36]	Buffer occupancy and flow rate	Explicit	Continuous	Simulation (ns2)/ (5000 nodes)	Total source rate and control overhead packets	AFA [44] and bufferbased congestion avoidance scheme
[46]	Average packet service rate / packet scheduling rate	Implicit	Continuous	Simulation/ (200 nodes)	Queue length and Throughput	
[32]	Buffer occupancy and channel load	Explicit	Continuous	Simulation (ns2)/ (51 nodes)	Dropped packets, total source rate, throughput, and energy expenditure	No CC and CODA [22]
[34]	Buffer occupancy and data flow	Implicit	Continuous	Simulation (VC++)/ (100 nodes)	Packet reception rate, queue length, energy Consumption	No CC
[47]	Buffer occupancy and traffic rate	Implicit	Continuous	Simulation/ (11 nodes)	Normalized throughput, fairness, and packet loss Ratio	PCCP [26] and CCF
[38]		Implicit	Continuous	Simulation (TOSSIM)/ (100 nodes)	Efficiency, fairness, quality of data, and energy	CODA [22] and CRRT
[49]	Difference between input and output traffic rates	Implicit	Continuous	Simulation/ (100 nodes)	Goodput, fairness, and transmission rate	
[50]	Buffer occupancy and traffic rate	Explicit		Simulation/ (10 nodes)	Normalized throughput and fairness	PCCP [26]
[25]	Buffer occupancy	Explicit	Continuous	Simulation (ns2)/ (6, 26 nodes)	Packet delivery ratio, packet loss ratio, fairness, and energy consumption	
[28]	Buffer occupancy and traffic rate	Explicit		Simulation(MAT- LAB)/ (–)	Congestion detection, packet loss, end-to-end delay, and energy	ESRT [23], FLCE and CCSFL

ESRT was tested using theoretical analysis and Control system via simulator ns2. The results of analytics and simulator show that ESRT achieves the similar structure and converges to the OOR kingdom irrespective of the country of the initial network.

In [27], They suggested congestion by Hull et al. manage method Known as Flex which incorporates fee limiting visitors to the supply site and a MAC protocol that is prioritized. Fusion uses the implied warning scheme for congestion by putting a bit of congestion in the header of any outgoing packet. There are two components to the first strategy, hop-by - hop glide control: congestion detection and congestion mitigation.

The proposed algorithm tracks congestion through monitoring the queue size of a node. The congestion bit of the outgoing packet is set if the queue free space is far less than a specified number, α . Conviction mitigation is a process that throttles upstream node transmission to prevent overflowing of their father or mother nodes' queue.

If one node gets a packet that sets The congestion bit would prohibit the packets from being sent to the corresponding hop node. For 2nd Method, rate limiting is used. Here, each node listens to visitors to their parent site in order to approximate the total quantity of outlets, N, transmitted by their parent. Then, the configuration of a bucket tokens is used to adjust the sending rate for each node. A node accumulates one token each, and up to a maximum number of tokens, each time it hears its parent forward N packets. The node can only be shipped if its token count is above zero the position where each transmission price is one token . A prioritized MAC layer, the 0.33 technique gives priority to congested nodes over uncongested nodes to access the Wi-Fi channels

Merger was analyzed and tested under a network of fifty-five nodes evaluating the use of event-based and periodic traffic records with TinyOS. The algorithm suggested is contrasts with no congestion control, fully congestion control based buffer occupancy control and totally congestion control based channel sampling, and combined buffer occupancy and lengthens primarily congestion control based.

The observational consequences show that as compared to other algorithms, Fusion achieves excessive throughput and fairness at high supplied load.

In [35], restitutio et al. Suggested an accurate charge controller parameters (IFRC) to assign honest and effective attractive value to every node for interference-aware. IFRC is composed of three main components: congestion assessment, traffic data distribution and charge adjustment utilizing the AIMD system. IRFC tests the degree of congestion by making use of an exponential moving specific step of the packet delay. If the standard duration of the list, Avgq, reaches a certain threshold number, U, the node is overloaded. As a node detects congestion, it needs to share its congestion nation by expressly sending out its queue length with different possible interferers. The AIMD charge after data on Shared pollution The algorithm of The adaptation takes place at the position where node divides its output. The overall Achievement of IFRC was assessed via a network of 40 sensor nodes tested with TinyOS. The experience procedure consequences show that IFRC uses 30 percent to reduce packet loss fees and prevent packet drop due to Overflow buffer. Wang et al. in [26]. Proposed a downstream traffic management system known as the priority-based congestion control protocol (PCCP), which utilizes cross-layer optimization and implements a hop-by hop solution to network congestion. The new scheme consists of three components: wise detection of congestion, implicit notification of congestion and an adjustment of priority based fees. PCCP periodically detects congestion at the MAC layer Depending on inter-arrival period and processing frequency for the packets. Upon detection of congestion, the Stazzle data are Piggybounced in the information packet Head, then forwarded to other nodes. That sensor node uses a fee change dependent on priorities where each node is given a priority index. The fee change is focused above all on the nodes' congestion certificate and priority table. PCCP is structured to accommodate singleway route and multipath forwarding scenarios.

In a 7-node network, PCCP was tested through simulations within separate-path and multipath routing situations. PCCP is also in contrast with the congestion control and equity algorithm (CCF)[42]. The simulation effects show that the proposed algorithm achieves high connection utilization and therefore PCCP reduces packet loss, improves energy consumption and reduces packet extension as compared with CCF. At [43], For WSNs, A decentralized congestion control algorithm (DPCC) was created by Zawodniok and Jagannathan. The suggested algorithm contains two schemes (CSMA back-off adaptive waft and adaptive selection intervals) working in conjunction with an allocated strength management (DPC). DPCC infects congestion through use of Occupancy buffer and good stream expected with path evaluator algorithm. DPCC utilizes flow-related levels to gain some consistency as distortion exists over the asset allocation period. The function of the DPCC is summarised as follows:

1) The price choice algorithm is performed at the receiver when congestion is detected Calculating the fantastic charge focused upon it predicted Network status.

2) That reachable range, depending on their weights, is reserved for both the streams to ensure justice.

3) The DPC and the rate data are exchanged on each link between nodes.

4) At the transmitter the CSMA rear-off sequence is chosen based on the assigned output rate.

5) In addition, the Weight distribution adjustment uses the algorithm to enhance the Durability and Fairness on every link des.

DPCC is evaluated and evaluated under tree topology network through MATLAB and ns2 simulator, And associated with to CODA [22]. Results of the simulation indicate rise in DPCC output, community efficiency, and power savings, and DPCC ensures focused QoS compared to CODA.

In [36], Sheu and Hu created a dual load balancing protocol which takes the price of packet transport or bandwidth allocation as an indicator of traffic. Every single system decides its own contemporary measurement of the last buffer and its drift Price to assess rating of congestion which reflects the state of the art congestion.

The records of congestion are exchanged periodically between neighbors every length of time T. When a node Accepts congestion diploma from its neighboring nodes it calculates its rate of traffic and updates its degree of congestion. If the current congestion diploma is increased to or equal to 0, nothing will be done by the node. Otherwise, it suppresses its kids nodes records rate.

The proposed algorithm was examined by means of ns2 Simulation results with 5000 nodes uniformly positioned in a spectrum of 1000 m x 1000 m relative to the mixture fairness algorithm (AFA)[44] and lightweight buffer control focused entirely on congestion avoidance schemes[45]. Simulation tests reveal that the suggested protocol has better efficiency as opposed to other phrases in terms of throughput and packet drop cost.

With heterogeneous information originating from a single node, Monowar et al. suggested a method with handling multipath congestion in [46]. The algorithm suggested assumes that every node is has more than one function, and that each utility has a priority character. Each node also has multiple parents at the same time, and each utility forward their packets of facts to a single parent. To detect the level of congestion, the proposed algorithm uses the packet carrier ratio, which is the ratio of average packet provider price and packet scheduling rate. Every other node notifies other nodes in its packet header using piggybacking of the congestion records (packet service rate, child node number and packet scheduling rate). A hop is used by way of hop rate adjustment to update a node 's output price by adjusting the scheduling rate.

The underlying mechanisms was analyzed through simulation with 200 nodes that are deployed randomly at a location of one hundred m x one hundred m and each node has three purposes for sensing temperature, pressure, and seismic. Simulation results show that the proposed algorithm achieves preferred throughput according to the precedence of the software and reduces the drop rate of the packets.

In [32], Yin et al. Proposed a congestion management (FACC) algorithm known as fairness aware, This reduces latency and fulfills a rational bandwidth allowance for distinctive flows. It categorizes all data packets into relatively close-source nodes and close-sink nodes. The adjacent nodes hold a per-flow role and assign a truthful

one Bandwidth Sharing. Neither do the relatively close-sink nodes now preserve a per-flow kingdom on the other hand, and use a Deterministic abatement application of light weight. If a near-sink node loses a packet, the node returns a alert message (WM) to near-source nodes lower back. Once the message gets hold of the near source nodes, they calculate and allocate the share of the true rate for each passing flow. After that, a control message (CM) is sent to the near source nodes to inform the supply nodes of the modified transmission pace. The near-source nodes in effect manipulate Reality-aware communication fee depending on the channel bandwidth usable, the arrival price of through flow and the number of active node flows. The near-sink nodes, on the other side, enforce a simple transmission control scheme focused largely on allocating queues and amount of attacks.

The FACC was checked utilizing ns2 simulations and contrasted with CODA[22] and no mediated concentration. Simulation tests reveal that the latest algorithm has stronger average efficiency than other schemes in packet failure, energy use, channel use and fairness phrases.

In [34], Wan et al. suggested a vivid predictive congestion management (CL-APCC) cross-layer scheme to boost network efficiency. The suggested algorithm is completely based on IEEE 802.11, which is updated to accommodate ready-time, the wide range of adjacent nodes, and the initial expectations of facts packets. The revamped IEEE 802.11 sets a node's transmission Priority dynamically. The operation CL-APCC is based on the buffer occupancy of the node, neighborhood network information float trends, State of the system, and nodes performance during the current time t. CL-APCC forecasts values for the input and distribution of nodes in the subsequent period, t + 1, based on a notion of congestion avoidance input and output.

CL-APCC was evaluated and tested under a hundred node network randomly deployed through simulation with VC++. The simulation results reveal that CL-APCC increases the obtained packet ratio of sink nodes, lifespan of the network and equity as opposed to no congestion management.

In [47], Wang and Liu suggested a protocol totally based on cross-layer architecture, named upstream hop-by - hop congestion control (UHCC). The algorithm proposed is composed of two components: congestion prediction and price adjustment. To notice congestion, each node determines its congestion index (CI) based primarily on the unoccupied buffer dimension, and the MAC layer rate of visitors. The traffic transmission rate and the priority of the local supply visitors are updated based on CI value. The details on congestion are piggybacked in a packet header.

UHCC was evaluated within 11 nodes under a basic tree topology network and in comparison to PCCP[26] and CCF [43]. The simulation effects Show that the algorithm suggested delivers good efficiency, higher priority-based justice and lower loss rate than other implementations.

In [38], Lee and Jung have tabled a fresh plan packet discount congestion manipulation scheme known as the adaptive Congestion basing on compression manipulation method (ACT). The compression strategies used in ACT are: radically changing discrete wavelet (DWT), modulating adaptive differential pulse code (ADPCM), and coding runlength (RLC). ACT first off transforms the data from time domain to frequency area in the supply node by using ADPCM to reduce information range. Next, it uses RLC to decrease packet quantities. Next, they use DWT for congestion control Simple on priorities, since DWT Classes facts into 4 specific frequency groups. For low-precedence results, RLC produces a smaller number of packets. ACT reduces the quantity of packets in the intermediate node, by Rising Move to calculate dimension of ADPCM when congestion occurs. In fact, queue service is robust to the condition of congestion and the configuration of the line. In contrast to CODA[22] and congestion-aware reliable transport algorithm (CRRT)[48], ACT was analyzed and checked using the the TinyOS and TOSSIM simulators. The simulation results indicate that ACT would improve network performance, maintain fairness to nodes, and improve the sink node throughput when opposed to different algorithmsIn [49], Brahma et al . developed a manipulate algorithm congestion disbursed for tree-based communication primarily in WSNs. The proposed algorithm assigns a fair charge to each node that places a node video display unit for its visitor rates of mixture output and input site. Based on the discrepancy, the node decides if the transmitting fees of itself and its youth nodes will be raised or reduced. The proposed algorithm provides equity among community flows by using two separate modules to control community utility and equity. The Usage Controlling module calculates the entire traffic rate enlarges or limit. The equity module determines whether to split between flows precisely the overall traffic charge exchange needed.

The suggested algorithm generates equity between population flows by using two different modules to monitor efficiency and equity of the system. The Application Controlling feature measures the enlargement or limit of the total traffic volume. The equity element specifies if the total traffic charge exchange required is specifically to be divided between flows.

1) Calculate the typical packet transmission rate, rout, average combination input rate, rin, and Q That is the total variety Delivery list packets at monitor intervals any stage.

2) The discrepancy is based on the rout and rin and Q, the node calculates the complete interchange in combination traffic, i.e. $\beta \beta (Q / tCI)$ where α , β and tCI are constants.

3) The division between individuals flows in order to achieve fairness.

4) Compare the measured bandwidth for increasing drift with the bandwidth sold by your father or mother where the lower upstream load is chosen.

That algorithm suggested is performed Usage of a network traffic simulation powered by an incident and evaluated under the grid of 10 nodes x 10 nodes. Results of the simulation reveal that the suggested algorithm produces unnecessary goodness and generates the required equity. In [50], Heikalabad et al . suggested an algorithm named congestion modulation of the dynamic prediction (DPCC). The suggested algorithm contains three components: reverse and forward node determination (BFS), predicative congestion prediction (PCD), and hierarchical priority-based rate modification (DPRA). A node chooses its forward node depending on the price change values it acquires from its forwarded nodes. The node selects one as an ahead, node from which maximum is the acquired price value. The node then sends notification to the node chosen for forwarding. DPCC measures congestion by adding the unoccupied buffer element of the node and the charge for site users to establish the Congestion Index (CI) at the MAC point.

DPCC was tested under IEEE 802.11 MAC protocol through simulation with a network of 10 nodes. Simulation results show that compared to PCCP, DPCC improves Modeling of a 10-node system. Results of the analysis reveal that DPCC increases performance and equity relative to PCCP[26]. An algorithm named Different Reporting Price (DRR), which manages congestion in WSNs, was introduced in Deshpande et al.. We build a mechanical mannequin for managing the movement of data packets across the network. A proposed method uses three features, which are congestion detection, congestion alert, and price reporting change. The DRR functions as follows: every node checks its buffer occupancy periodically. If the buffer occupancy reaches a threshold value of 80, then it sets a warning bit for congestion and sends a choke packet, containing the current buffer capacity, to a corresponding node that forward its packets across it. The node processing this notification updates the waft price by using the mathematical equation as the new float rate = 51.5ln (total buffer length)- 85.56. However, this node resets the congestion warning bit anytime a node records its buffer occupancy below 60, and sends the choke message to the corresponding node, which can also boost the flow volume.

The use of the ns2 simulator with a chain and random community topologies in a region of one thousand m x one thousand m was investigated using DRR. There are six Wireless sensor network with two Joules simulation time each and three seconds for chain topology whereas 26 sensor nodes with two Joules and 10 seconds simulation period for random topology. In [28] Jaiswal and Yadav proposed another calculation named Fuzzy to characterize and screen blockage inside WSNs for the most part on versatile clog the executives (FBACC).

They improve another Fuzzy Logic Controller to gauge blockage and modify the site guest rate.

The proposed calculation utilizes support occupation, charging members and visitors as contributions for the questionable definite controller of judgment and the transmitting cost as execution. At the point when the clog is recognized by a hub,The congested node sends its surrounding nodes a warning message to control the transmission volume.

The usage of MATLAB has been checked and analyzed by FBACC. The suggested algorithm is similar to the ESRT[23], the congestion estimating algorithm (FLCE) focused on fuzzy logic[51], And exploit congestion scheme based on Ambiguous Good Judgement (CCSFL) in congestion prediction terms, loss of packets, removal from Delay and Strength Results of simulation show that FBACC average performance is higher than algorithms of this kind. But, as the sensor node has very minimal computation resources, design and execution of the fuzzy logic system is very complicated for the sensor node on it. Resource Control Algorithms Support control is used in this group of algorithms to reduce congestion by spreading network guests via different routes or routing data packets to their final vacation spot along even less congested routes. Those processes are listed in Table II.

In [37], Kang et al. suggested a completely algorithm-based help engineering system known as topology-aware resource adaptation (TARA) for congestion alleviation. The proposed scheme detects congestion by combining occupancy of the buffer with load of the channels. TARA urges marvelous sensor nodes with off radio (sleeping nodes) to create a new topology that has the capacity to accommodate the augmented traffic. A channel-potential mannequin has been developed to estimate the end-to - end output of one type of topology and the model is totally based on a graph-coloring problem. When a node senses that the degree of congestion is higher than a threshold value, it will quickly stumble on two nodes necessary: Distributor, Fusion. Therefore, a path of preference may be established which starts at the distributor and ends at the merger. The seller distributes the incoming site tourists in the path of validity and the path of preference while the combination fuses these two flows. TARA evaluated the use of ns2 simulator on an eighty-one node network through simulation, and compared it with no congestion control, visitor control and useful resource control. Simulation results show that TARA performs in terms of energy saving and constant delight as opposed to other schemes very close to a perfect offline resource management.

He et al . proposed in [52] a traffic-mindful dynamic directing calculation (TADR) for sending bundles around clog regions and circulating guests to overwhelming destinations along different ways. TADR 's arranging is to build two separate potential parts, using broadness and line length. Such two spaces are joined into a practical half and half procedure for rendering directing decisions powerfully. The practical space of line length offers a workaround for traffic applications and the profundity region offers the fundamental directing structure for steering the parcels to the sink. At the point when a line length moves toward an idealistic limit (for example there is clog), the parcels are diverted into different imperfect courses. TADR was tried utilizing reenactment utilizing TinyOS and TOSSIM test Results from recreation show that TDRA accomplishes its objectives and improves network throughput when contrasted with a benchmark directing convention with negligible overhead parcels. In [53] Rahman et al. proposed another strategy for OoS versatile cross layer blockage control to help guarantee QoS for uncommon programming information. The recommended conspire faculty's blockage absolutely reliant on the proportion of the MAC layer between the bundle between appearance time (tai) and the parcel transporter time (tsi); the proportion is known as the clog scale. A certain way to deal with notice of clog is utilized to tell different hubs of the blockage status. To lighten clog, two blockage decrease systems are proposed: present moment and long haul clog guideline. The control of quick term blockage is utilized to take out flashing clog; when a hub recognizes blockage, its newborn child hub disseminates ongoing traffic to its elective mum or father (way). On the off chance that blockage cannot be wiped out by the speedy term framework, the drawn out clog the executives is done where middle of the road hubs convey blockage insights as a backpressure message intermittently. When a surce hub gets the bundle, the technique for dealing with blockage for a brief timeframe range is actualized. The proposed calculation was assessed by means of reproduction on a system of 50 hubs and appeared differently in relation to no clog control and CCF[42]. Reenactment discoveries uncover that, when contrasted with a few, the new framework builds the system execution, in general line use and vitality utilization.

In [29], Sergiou et al. made another calculation for blockage the executives in WSNs called the progressive tree alternative way (HTAP). The proposed calculation permits utilization of the assistance the executives philosophy and illuminates the issue of clog by making ways of complex inclination from the source hub to the sink hub. HTAP's most significant perspectives are its geography controlling plan in which every hub constructs its nearby insignificant traversing tree and every hub can understand halts.

HTAP has four stages which are geography control, tree order creation, elective way creation, and weak hub adapting. In the primary stage, every hub utilizes the Local Minimum Spanning Tree calculation (LMST) to develop its neighboring work area. Developing hub consistently promotes a "welcome" message that incorporates the hub's ID and area with its most elevated measure of transmission vitality. Each hub that gets the "Hello" message applies Prim 's calculation to make a quality productive negligible spreading over tree where the hub chooses six neighbors nearest to it. The hub at that point decides and changes its vitality level of transmission to a degree that can arrive at its most removed neighbor.

The following stage is the point at which a flexibly hub starts to send bundles off advanced. Each flexibly hub doles out itself as a degree 0 in this progression and sends a level disclosure message to every one of its neighbors recognized

in the topography control process at some point or another. The ensuing stage is where a deftly center begins to send packs off cutting edge. Each smoothly center designates itself as a degree 0 in this progression and sends a level disclosure message to every one of its neighbors distinguished in the geography control process sooner or later. This way proceeds until the sink hub enters this post. In the event that a hub can't advance bundles a phase up, it will report a severely known (NACK) message during this stage. So the hubs realize they can't advance bundles through this hub. An association between hubs is likewise introduced by utilizing a two-way handshake, where the hubs can exchange the condition of blockage. At the point when a hub turns out to be nearly blocked, the decision way creation step is finished. Every hub screens its cushion in this progression; when the support begins filling where various getting bundles surpass various sending parcels. All through this situation, this hub sends a back pressure reaction to the hubs sending their bundles across it so as to caution them that it is being blocked. Subsequently, these hubs supplant their table and maintain a strategic distance from the blocked hub sending bundles. We even select another hub for parcels to send. At last, when a hub 's power depletes the area this hub articulates a message that informs different hubs to erase it from their neighboring table, a definitive stage runs. Along these lines, to pick a bearing of inclination, the backup way to go usage stage is cultivated by and by.

In [54], Sergiou et al . recommended a calculation known as Dynamic Path Selection (DAlPaS) choice. The proposed calculation utilizes the strategy of helpful asset use, utilizing an intricate interchange way to relieve blockage in WSNs. DAlPaS 'fundamental element is a banner calculation that utilizes numerous components, for example, cushion inhabitance, remaining force, and bounce matter to pick the most staggering way.

The recommended calculation has the right by and large effectiveness in delaying and moving bounce to-jump sentences.

DAIPaS has one segment and three plans, separately, which are the arrangement stage, the geography control plot, the delicate stage and the troublesome stage conspire.

The arrangement portion is just accomplished when it is during the introduction of the network. During this progression, inside its stage (level 0), the sink hub announces a message of "hi." Any hub getting this message must react to the sink hub by utilizing an ACK message. At the point when that ACK message is gotten by the sink hub, it restores an "interface" message to the hubs that sent the ACK message. At that point, as stage 1 these hubs become and invigorate their neighboring rundown. The degree 1 hubs at that point transmit the howdy message again and this procedure continues as before until all the hubs gain proficiency with one another. In the topology control scheme, each node uses its neighboring desk that was installed at some point in the setup process to pick only nodes that are positioned in a lower degree than their own stage to advance their packet through them. If a node accepts packets from more than one drift (node), the gentle stage scheme is complete.

This node sends a backpressure message to one of those nodes to notify them that they will quit transmitting packets and find a path of choice. If the node receiving this message is unable to find the path of choice, the tough scheme of the stage will be done to force the node to exchange its path. This scheme has two steps that are the algorithm of choice for flags and the creation of alternative routes. In the first step, when a neighbor node is inaccessible, each node updates a flag field in its neighboring desk either to 0 or to 1 when the neighbor node is available. The estimation of the flag is completely dependent on three factors: presence of the buffer, closing capacity and unavailability of the degree node. In the second step, each node varies its available nodes (their flag is in the desk according to their variety of hops, closing power, and buffer occupancy. The node selects a neighboring node that is placed in the table to forward their packets.

DAlPaS has been tested and compared with TARA[37] and HTAP[29], which have no congestion management. DAlPaS is tested using the Prowler model with a hundred nodes that are randomly distributed at 50 m x 50 m instead. Simulation results demonstrate that DAlPaS increases the network's average performance and expands the standard end-to - end extra as opposed to different algorithms. DAlPaS, though, uses a number of overhead packets (hello, ACK, link and backpressure messages)

During the setup segment where the ate up energy is extended. Additionally, the suggested algorithm's problem that each node wants to be conscious of its purpose and the role of the sink node.

In [55] Dasgupta et al. brought forward a congestion reduction system known as CATopology or CATree. The proposed algorithm uses a map of Karnaugh to create a topology of the tree that is free of link-level congestion. The sink node first stores a desk reflecting the connection between nodes in the configuration of a system of a Karnaugh map structure. Then, to create the collision avoidance tree, a depth first traversal strategy is used. Growing node in this tree has a level that represents a communication round in which the node may transmit its packets of knowledge. Often, to maintain the collision avoidance condition, two or more nodes from the same guardian cannot be of the same degree. The transmission of data is initiated by the sink node that sends packets of knowledge requests to the nodes that start transmitting a huge amount of mathematical packets where each node takes its own verbal exchange round.

III. CONGESTION CONTROL ALGORITHMS FOR 6LOWPAN NETWORKS

In [24] Mitropoulos et al proposed another blockage the board calculation called Duty Cycle-Aware Congestion Control (DCCC6) in 6LoWPAN systems to control clog. The calculation recommended faculties the presence of a time of obligation and changes its movement in like manner..

DCCC6 works as follows: The cradle use of every hub video show board.

At the point when the cushion thickness arrives at a limit number, the blocked hub may again send an admonition to the clog sources. The clogged hub naturally sets the limit cost in order to forestall enormous warning expenses. At the point when the cushion thickness arrives at a limit number, the blocked hub may again send an admonition to the blockage sources. The clogged hub consequently sets the limit cost in order to forestall huge warning expenses. At the point when a hub gets the message, it adjusts the pace of data by using a refreshed AIMD plot. In examination with IFRC[35] and CSMA, DCCC6 is applied utilizing the Cooja test system just as a tried system. DCCC6 was tried in the reproduction with 25 imitated Tmote Sky hubs that are spread aimlessly. DCCC6 has been tried on a particular testbed with the utilization of 15 hubs of Contiki OS.

The reenactment and genuine impacts show that the proposed calculation has the suitable force utilization execution, normal postpone time and a serious extent of reasonableness contrasted with various calculations. However DCCC6 likewise doesn't bolster cross breed utility structures that are well known in IoT and 6LoWPAN. It's additionally not presently utilizing an asset control way to deal with alleviate blockage.

In [31] Castellany et al. put ahead three separate proposals Control clog plans, for example, Griping, Mute, and Fuse to control unidirectional and bidirectional data streams in the CoAP/6LoWPAN systems. The proposed calculations depend on a strain thinking dispensed again proposed in [56], and performed at layer 3 of every sensor hub. The recommended calculations utilizing a cradle inhabitance way to deal with get blockage understanding just as site visitors handle clog decrease strategy by changing the transmission charge to diminish the heap of stacked parcels through the system.

At the point when a hub gets another datagram in Griping it assesses the length of its layer three lines. At the point when the line size arrives at a level, Qthr can send a BP (back weight) reaction back to the datagram sender once more. The beneficiary can't move more than one BP message by means of K seconds to a similar sender, be that as it may. At whatever point the BP correspondence is opened by the sender it parts the pace of transmission.

Likewise, when the cushion length of the collector is full, the beneficiary consolidates Griping and Deaf 's moves by sending BP control message as appropriately as halting affirmation transmission. At whatever point the sender gets the BP message it carries on like in Griping. The proposed calculations were reproduced utilizing Gripingns-3 and Compared to UDP and level backpressure framework. They are broke down inside a system of tree geography that conveys nine leaf hubs, four switches and one limit switch, and underneath two situations: unidirectional streams and bidirectional CoAP. Consequences of recreation show that Fuse is the phenomenal performing plan in parcel gathering rate phrases, bundle misfortune rate, and overhead transmission for every circumstance. The overhead transmission comprises of the measure of transmissions for effectively got single bundles and messages undermined by BP, and the whole of dismissals because of cradle flood. The Deaf framework, on the opposite side, is straightforward and no longer includes taking care of message conveyance however its exhibition is 5 percent-10 percent lower than the Fuse framework. Besides, in all Deaf and Fuse conventions, a sender accepts that powerlessness to acquire an affirmation reaction demonstrates that the cradle is filled, despite the fact that there are numerous clarifications that the affirmation reaction is missing, for example, bundle misfortune on the Wi-Fi line.

In [65], Al-Kashoash et al. proposed the blockage issue in 6LoWPAN systems as a non-helpful game framework under which the hubs (players) work uncooperative and childishly guarantee enormous information expenses. In light of this structure, we proposed a simple clog controlling instrument called Game Theory dependent on the Framework for Congestion Control (GTCCF).

The proposed calculation adjusts the sending pace of the hubs utilizing Nash Equilibrium reaction thought so as to relieve clog. GTCCF knows about hub needs and programming needs to help the necessities for the IoT application.

With the guide of utilizing Contiki OS, the proposed structure was tried and assessed by means of two restrictive inevitability and contrasted and relative calculations. Recreation results show that GTCCF improves generally speaking execution within the sight of clog by 30%, 39.77%, 26.37%, 91.37% and 13.42% as far as throughput, end-to - end delay, quality utilization, number of lost bundles and weighted decency record, separately, contrasted with the DCCC6 calculation.

A. Resource Control Algorithms

In[57], Hellaoui and Koudil proposed an answer for blockage control of the CoAP/RPL/6LoWPAN systems. The calculation proposed depends altogether on a feathered creature running speculation to overlook bundles through uncontested territories and dodge blocked ones. At any phase in their development, fowls show a formal and requested request forestalling impacts despite the fact that constraints are experienced.

TABLE II TRAFFIC AND RESOURCE CONTROL ALGORITHMS IN 6LOWPAN NETWORKS.

Algorithm	Congestion detection	Congestion notification	Congestion Control	Application type	Implementation/ (Number of nodes)	Evaluation metrics	Compared with
[24]	Buffer occupancy	Implicit and explicit	Traffic control	Continuous	Simulation (Cooja) and real experiments (Contiki OS)/ (15, 25 nodes)	Goodput, end-to-end delay, energy consumption, and Jain's fairness index	HCCP [36], AFA IFRC and CSMA
[31]	Buffer occupancy	Implicit and explicit	Traffic control	Continuous	Simulation (ns-3)/ (14 nodes)	Reception rate, multihop delay, loss probability, rejection rate, and transmission overhead	backpressure [56] and UDP
[57]	Buffer occupancy		Resource control	Continuous	Simulation (Cooja)/ (50 nodes)	Duplicate messages and transmission time	CoAP [7]
[30],	Buffer Overflow	Explicit	Resource control	Continuous	Real experiments (TinyOS)/ (30 nodes)	Packet delivery, packet loss ratio, hop distance, and routing overhead Packets	RPL [23]
[39]	Difference between et generation rate and pack et service rate	Explicit	Resource control	Continuous	Simulation (Cooja)/ (22, 26 nodes)	Packet loss rate, throughput, and hop count	RPL with OF0 [58] and RPL with ETX-OF
[59]		Implicit	Resource control	Continuous	Simulation (Cooja)/ (21 nodes)	Throughput, packet loss rate, and average end- toend delay	Original RPL [23]
[33]	Buffer occupancy	Implicit	Resource control	Continuous	Simulation (Cooja)/ (19, 35 nodes)	Number of lost packets, throughput, packet delivery ratio, and energy consumption	RPL with OF0 [58], RPL with ETX-OF and RPL with ENERGY-OF
[60]	Packet delivery ratio	Implicit	Resource control	Continuous	Simulation (Cooja)/ (113 nodes)	Throughput, end-to-end latency, and energy consumption	RPL [23]
[61]	_		Resource control	Continuous	Simulation (ns2)/ (100 nodes)	Throughput, Jain's fairness index, and control packet overhead	RPL [23]
[62],	_		Resource control	Continuous	Simulation (ns2)/ (1000 nodes)	Packet delivery ratio and end-to-end delay	RPL [23]
[64]			Resource control	Continuous	Simulation (Cooja)/ (20 nodes)	Packet reception rate, packet loss rate, and end-to-end delay	RPL [23]
[65]	ratio of forwarding rate to re- ceiving rate	Explicit	Traffic control	Continuous	Simulation (Cooja)/ (5, 21 nodes)	packet loss, throughput, delay, weighted fairness index, and energy consumption	DCCC6 [24]
[66]	ratio of forwarding rate to re- ceiving rate	Explicit	Hybrid scheme	Continuous	Simulation (Cooja)/ (10, 25 nodes)	packet loss, throughput, delay, weighted fairness index, and energy consumption	DCCC6 [24] and QU-RPL

TABLE III ADVANTAGES AND DISADVANTAGE OF CONGESTION CONTROL ALGORITHMS IN 6LOWPAN NETWORKS.

Algorithm	Advantages	Disadvantages		
[24]	• Aware of RDC mechanism • Improves fairness, delay, and energy consumption	 Does not support the hybrid application type Does not utilize non-congested paths (nodes) to forward packets to sink 		
[31]	No control overhead packets Improves packet reception rate and buffer overflowed packets	 ACK packet loss does not mean that receiver's buffer is overflowed Does not support the hybrid application type Does not utilize non-congested paths (nodes) to forward packets to sink 		
57]	 Avoid congestion areas by using bird flocking concept Improves transmission time and duplicate packets 	 Radio is always ON Waste extra energy by passive listening Calculation of the proposed algorithm parameters is not accurate Does not support RDC mechanism Does not support the hybrid application type 		
[30],	 Provides network traffic load balancing Improves queue losses and packet delivery ratio 	 Increases control overhead packets Does not have a policy to reduce source rate when non-congestion nodes (paths) are not available Does not support the hybrid application type 		
[39],	 Selects alternative less congested paths by using Game Theory Improves throughput and packet loss ratio 	 Increases control overhead packets Does not have a policy to reduce source rate when non-congestion nodes (paths) are not available Does not support the hybrid application type 		
[59]	 Mitigates congestion by distributing heavy traffic to different paths Improves packet loss and delay 	 Does not aware when high packet overflow occurs at nodes queue Does not have a policy to reduce source rate when non congestion nodes (paths) are not available Does not support the hybrid application type 		
[33]	 Selects less congested nodes (paths) by using buffer occupancy as a routing metric Improves packet loss due to buffer drops, throughput, packet delivery ratio, and energy consumption 	 Does not have a policy to reduce source rate when non congestion nodes (paths) are not available Does not support the hybrid application type 		
[60]	 Splits the forwarding rate among multiple paths Improves throughput, latency, and energy consumption 	 Does not have a policy to reduce source rate when non congestion nodes (paths) are not available Does not the support hybrid application type 		
[61]	 Achieves load balancing and distribution based on water flow behavior working principle Supports and is aware of multiple gateways in the network Improves throughput, fairness, and control overhead 	 Does not have a strategy to detect congestion when it occurs Does not have a policy to reduce source rate when non congestion nodes (paths) are not available Does not the support hybrid application type 		
[62],	 Distributes source node's heavy workload among k parents. Improves packet delivery ratio and end-to- end delay 	 Does not have a strategy to detect congestion when it occurs Does not have a policy to reduce source rate when non- congestion nodes (paths) are not available Does not the support hybrid application type 		
[64]	 Uses dynamic adaptive routing scheme to alleviate congestion. Improves packet reception rate, packet loss rate, and end-to-end delay 	 Does not have a strategy to detect congestion when it occurs Does not have a policy to reduce source rate when non congestion nodes (paths) are not available Does not the support hybrid application type 		

The recommended arrangement was applied with the utilization of Contiki OS test system, Cooja, and in contrast with CoAP's Confirmable (CON) and Non-confirmable (NON) exchanges. The proposed system is inspected inside 50 hubs that are designated in 300 seconds reproduction time in a vicinity of 201 m x 201 m at some stage. The reenactment discoveries demonstrate a palatable in general effectiveness of the proposed calculation as far as repetitive messages and absolute exchange span more prominent than CON exchanges. The recommended arrangement, however, is done just however the system is did not pack anymore. Along these lines bundles cannot disregard as far as force use and end-to - end dormancy with a great way too. Thus, the recommended calculation that not is top in vitality sparing and bundle inactivity expresses now. The estimation of QsZoR and QsZoA is additionally not right on the off chance that you expect that the transmitting hub cannot be consistently educated regarding sending and accepting UDP parcels in ZoR hubs. What's more the hub consistently spies to the wi-fi channel (latent tuning in). The radio is along these lines continually on and in this way the utilization of power is expanded inefficiently. In [30], Kim et al . recommended the utilization of a fine line fundamentally centered around the RPL calculation known as (QU-RPL). The proposed calculation kills misfortunes from lines in case of blockage. QURPL uses the Queueue Usage (QU) issue in the assortment of moms or fathers to fulfill the heap shuffling of site clients. In the event that a hub results from a huge assortment of progressive cushion floods, it announces a DIO alert including the insights about the clog. The hub changes its parent to encounter blockage with one that has less cradle inhabitance and diminishes the bounce separation to the outskirt switch from the LLN. Something else, with the exception of clog, the hub chooses its fine gatekeeper essentially dependent on the default RPL 's proportional dad or mother assurance component.

Under 30 hubs and one LLN limit switch, QU-RPL has been sent and tried with TinyOS. The proposed calculation is contrasted and the default RPL in bundle conveyance phrases, line misfortune proportion, jump separation, and overhead parcel steering.

The trial discoveries show that QU-RPL mitigates the issue of parcel disappointment at lines and accomplishes enchantment in the transmission productivity of end-to - end bundles.

In [40] and [39] the creators proposed a clog the board component for 6LoWPAN systems, called Game Theory Congestion Control (GTCC). The proposed calculation depends basically on the Game Theory over RPL to relieve the blockage impacts. By utilizing the parent-change method, GTCC alternate routes the guests buoy to a decision course. The recommended convention estimates clog by using the stream pace of system bundles which is the measure of parcel handling deducted by the measure of bundle suppliers. At the point when a mother or father hub detects clog it sends an admonition of blockage through a DIO control parcel to its young people. At the point when the DIO bundle gets hold of the youngster's hubs they dispatch the parent-change convention. The hub utilizes the conceivable amusement standard methodology in this strategy to choose whether or not to trade its mother or father. At the point when the hub changes its parent, another DIO message is articulated to inform different hubs and to supplant their information. GTCC was actualized and inspected utilizing Contiki OS and Cooja test system underneath two situations. The recommended calculation frequently contrasts and two different calculations: RPL with OF0 (target trademark zero) and RPL with ETX-OF (target capacity to be meant anticipated transmission). Reproduction results show that GTCC captivates twice in the cost of throughput and bundle disappointment as in the RPL conventions.

In [59], Tang et al . recommended a multipath steering calculation concentrated altogether on the RPL called CA-RPL for blockage evasion. The creators additionally propose a RPL steering metric named DELAY ROOT that limits the normal degree to the root hub. CA-RPL mitigates blockage in the network by appropriating a tremendous measure of site guests to recognizing ways. The proposed calculation utilizes the DELAY ROOT and three distinctive parent goals process measurements: ETX, rank, and amount of bundles got.

CA-RPL has been evaluated with Contiki Apps and Cooja test system over a 21 hub populace and with RPL using the ETX metric in correlation. Reenactment impacts show that CARPL diminishes the wide scope of bundles lost and the timeframe from legitimate RPL by a normal of 20 percent and 30 % individually. In [33], Al-Kashoash et al. proposed another target trademark basically dependent on the RPL, known as the blockage mindful target trademark (CA-OF), which works proficiently when clog occurs. The proposed point work fuses two measurements: support usage and ETX, and forward bundles across far less blocked hubs to sink hubs. CA-OF outlines what number of hubs are blocked by the utilization of cradle inhabitance measurements and what number of remote hyperlinks are clogged utilizing ETX measurements.

The proposed target trademark was tried and assessed under two circumstances, utilizing Contiki OS and Cooja test system with 19 hub and 35 hub systems. In correlation, CA-OF additionally has three other essential capacities: RPL with OF, RPL with ETX-OF and RPL with ENERGY-OF. Reproduction impacts show that CA-OF improves execution within the sight of blockage by utilizing a typical normal of 37.4 percent regarding a wide assortment of lost parcels, throughput, bundle conveyance proportion and force utilization instead of others.

In [60], Lodhi et al, suggested a multi-way augmentation of the RPL directing convention named M-RPL that will incorporate a transitory multi-way steering when clog emerges. All through M-RPL it is the obligation of halfway (sending) hubs to distinguish blockage utilizing the bundle transporting proportion. The clogged hub dispatches a bottleneck when the parcel transport proportion is more noteworthy than an idealistic level characterized as the bottleneck span (CI). Source hub warning, by means of DIO post. When the source hub gets the DIO bundle it will advance parcels to the sink through a couple of ways by isolating its sending dash into equal parts. Section 1/2 is transmitted to the specific family member, while the different half is transmitted to the next gatekeeper chose for the table.

M-RPL was tried by the utilization of Contiki OS and Cooja test system over an arbitrary geography and appeared differently in relation to the genuine RPL.

Impacts of recreation show that M-RPL assists with expanding record rates when contrasted with RPL. M-RPL further expands typical execution, brings end-down to end idleness, and diminishes the force utilization. In [61], Ha et al . proposed a dynamic and appropriated load adjusting plan for 6LoWPAN people group with various passages, called the Multi-door Load Balancing Scheme for Equilibrium (MLEq). MLEq 's working statute depends principally on lead of water floats so water streams downwards and discovers its own level. The proposed plot molds all the traffic streams in a dynamic and apportioned manner to every door inside the network as a 3-dimensional landscape. Developing hub follows a boundary known as computerized top degree (VL) that speaks to current guest load conditions, hyperlink consistency, and jump size. At first, every entryway sends messages to its neighbors through the multicast VL Information Object (VIO). Each middle of the road hub (switch) gets the VIO message, refreshes its VL cost and sends VIO multicast messages to its neighbors. This framework proceeds until the entirety of the hubs update their VL esteems accurately. Every hub chooses a neighbor as its watchman with the least VL cost to convey parcels to the door through the best burden adjusting and way quality expression course. MLEq was assessed through the reenactment of a hundred hubs conveyed arbitrarily by the utilization of ns2 test system and in spite of RPL. Reenactment discoveries show that MLEq has higher proficiency overhead rather than the local RPL as far as creation, decency and control message. In [63], the creators proposed a heap adjusted steering convention dependent on the RPL, known as LB-RPL for the 6LoWPAN system, to accomplish a decent appropriation of burdens by overwhelming site guests. The proposed convention considers the distinctions in remaining burden and disperses uncommon father or mum hubs to data site guests. In the local RPL, LB-RPL adjusts the DODAG building technique with the end goal that a hub doesn't naturally send a new DIO parcel now. Or maybe, the hub begins a clock relative to its remaining task at hand, and transmits the DIO bundle after the clock has terminated. To gauge the outstanding burden, the scholars portray a capacity named the support use counter. This boundary might be depicted as the normal measure of bundles put into the cradle during a period range, or the full huge assortment of new parcels. In LB-RPL, a source hub chooses a top alright guardians from its gatekeeper table to disperse and ahead its traffic load. By the utilization of ns2 test system, LB-RPL has been tried by reproduction over a thousand hub populace. The reenactment results show that the proposed convention performs better as far as traffic load conveyance, bundle transporting volume, and end-to - end inertness as contrasted and RPL. In [64] Tang et al . presented a multi-way directing streamlining strategy for RPL known as M-RPL that restores blockage in the system and diminishes the pace of bundle misfortune. The recommended strategy uses a cross breed versatile steering plan that joins ETX measurements and amount of bundles dispatched at a hub to progressively alter course go. Utilizing the Cooja test system, M-RPL has been assessed

through reenactment more than 20 hub systems. Aftereffects of the reproduction show that M-RPL performs higher within the sight of clog, decreases the cost of parcel misfortune and lessens the conclusion to - end delay.

In [66], Al-Kashoash et al. proposed a novel blockage the executives calculation known as Fully Hybrid Congestion Alleviation (OHCA) based Optimization, which joins guests and helpful asset oversee half breed technique. OHCA makes favorable position of the superb angles in expanding approach which uses the system capital successfully.

The proposed calculation utilizes a multi-characteristic advancement procedure known as a dim social assessment to misuse help by coordinating three directing measurements (cradle inhabitance, expected number of transmission checks and lining postponement) and sending parcels through non-blocked guardians. OHCA additionally utilizes the improvement hypothesis and the Network Utility Maximization (NUM) structure to accomplish traffic the executives when the uncongested watchman isn't accessible at this point. The proposed calculation knows about hub needs and programming needs to help the IoT utility needs where the sending charge allotment of the applications is demonstrated as a confined advancement issue.

By utilizing Contiki OS and contrasting and near calculations, the proposed calculation was approved and assessed by recreation. Reproduction impacts show that, within the sight of blockage, OHCA improves by and large execution with the assistance of a fundamental basic of 28.36%, 28.02%, 48.07%, 31.97% and Packets fell 90.35 percent regarding execution, weighted stock proportion, end-to - end inertness, power use and cradle contrasted and DCCC6 and QU-RPL.

IV. DISCUSSION AND FUTURE DIRECTION

Numerous techniques and calculations were recommended for the administration of blockage issues in WSNs. Regardless, the issue continues whether the procedures abused by the WSN blockage are satisfactory and legitimate for 6LoWPAN systems.

1) Two techniques are utilized to take care of or moderate blockage issues in WSNs: control site guests, and valuable control of assets. A few clog decrease methods have been proposed centered around asset the board approaches, for example, [32], where the calculation controlling blockage is answerable for developing the geography of the system using a non-clogged way from source to goal. In 6LoWPAN systems, however, the RPL steering convention, which is relied upon to be the general directing convention for 6LoWPAN, is totally liable for the making of gathering geography by using an objective component (for example OF0, ETX-OF and so forth.). Along these lines there is a war between the activity of the RPL convention and the strategy for overseeing asset based clog controls instruments in average WSNs.

2) Like the conventional WSN, 6LoWPAN systems will have various capacities simultaneously as they get to the Web, for example cross breed types of uses which are famous in the IoT. Those particular uses incorporate a scope of bundle sizes and uncertain goals. Along these lines, we need a blockage control calculation that assists with unique capacities and knows about the needs of the parcels just as hubs. There is no recommended clog control framework in 6LoWPAN that bolsters crossover kinds of utilizations to the best our comprehension.

3) In [107], Michopoulos, et al. tried that RDC instruments (e.g., contikimac utilized in Contiki OS) influence the blockage the board calculation 's execution. This impact is neglected while controlling blockage in customary WSN design and authorizing it. 46LoWPAN convention stack is unique of standard WSN stack. Sensor hubs in 6LoWPAN brought the Internet Protocol (IP) stack into training since they are web associated. Another layer is regularly settled between the system hyperlink layer and the gathering layer, named the adjustment layer, to coordinate the transmission of IPv6 bundles over IEEE 802.15.4 connections. In correlation, the main part of blockage the board calculations in standard WSNs are constructed and tried on basic IEEE 802.11, for example, [21], IEEE 802.11 is considerably particular from IEEE 802.15.4 in a few components as IEEE 802.11 measurements energize is to fifty-four Mbps and used to be up to fifty-four MBps. Worked for neighborhood place wi-fi (WLAN) no more for WSN. In the opposite side, IEEE 802.15.4 will coordinate a fixed measurements charge of 250 kbps and is improved for minimal effort gadgets, for example, 6LoWPAN bits, low force gadgets and limited access gadgets. In [27], clog dissected by Hull et al. by means of testbed tests is utilized in a standard WSN convention stack with TinyOS area B-MAC and single goal DSDV (goal sequenced separation vector). They reasoned that misfortunes on wi-fi channels control cradle overburden and expanding quickly with expanded burden presented. The turn of events and plan of a cutting edge clog control framework concentrated on the particular attributes of the IEEE 802.15.4 standard, IPv6, and 6LoWPAN is very applicable for the reasons depicted over (1-6). To structure a blockage control calculation, thought must be given to the 6LoWPAN convention stack, for example the RPL directing convention, the adjustment layer, IEEE 802.15.4 MAC, and PHY layers. What's more, consideration should be given to the 6LoWPAN convention stack boundaries that impact the general proficiency of the system when blockage emerges, for example, the break reassembly boundary and the RDC work that is significant for putting away force in vitality confined sensor hubs. Current blockage the board calculations in 6LoWPAN systems use either handle site clients or endeavor important apparatus to facilitate the clog issue. Through the half and half plan, it is essential to utilize the worthwhile elements of the two procedures where every strategy has favors and perils with unmistakable inevitabilities and network conditions. A gauge utilizing Bell Labs is that somewhere in the range of 50 and 100 billion things are anticipated to be associated with the Internet by 2020, and a large portion of these will represent the amount of remote sensor contraptions. In this manner, the sensor center points will all the while have a couple of assorted application styles (event based, consistent, and inquibased) with shifted particulars. Huge numbers of them are continuous frameworks where the program information are time-basic and time-restricted, while some are non-constant. A few purposes send extremely important data and this measurements are no longer allowed to be dropped, for example for logical purposes (for example data may likewise be indispensable realities about a patient case) and for the motivations behind heater identification the spot realities are extremely basic and time compelled.

V. CONCLUSION

The 6LoWPAN convention stack is one of the most significant prerequisites for the IoT that place 6LoWPAN bits represents a large portion of the IoT 'things.' We have an investigation of blockage moderating structures in WSNs and 6LoWPAN systems in this paper to stock the country with work of art for the IoT. We reviewed the 6LoWPAN quickly, stack convention. We gave a short assessment of the exhibition measurements, work frameworks and test systems used to take a gander at and consider the blockage controlling plans being proposed. We likewise have a review of blockage location, clog warning, and blockage control in WSNs and 6LoWPAN systems. At that point an evaluation and precision of well known clog calculations are controlled and an instrument is given in WSNs. In 6LoWPAN, a quantitative portrayal and clarification of all the current contamination controls forms Networks are given until the finish of 2017. We recorded those calculations and distinguished the distinctions in WSNs and 6LoWPAN systems between blockage the executives. We have additionally characterized the propriety and legitimacy of WSN blockage the board plans for 6LoWPAN systems. At last, we have in future work inferred some attainable blockage control headings in 6LoWPAN systems. All in all, we reason that another blockage the board calculation should: I draw on the 6LoWPAN convention stack and its attributes, ii) consider the prerequisites of execution, for example, time imperative and unwavering quality to help the IoT Frameworks, iii) direct the type of half and half program that would be basic in the IoT, iv) be lightweight to help the memory and figuring limit of bound sensor hubs, v) lead and be aware of RDC plans to limit the force use of restricted sensor bits, vi) receive the clog mixture plan to control the utilization of blockage. Of the benefits of using of traffic control and asset control procedures and vii) be aware of parcel need data, going before activity as pleasantly as hub priority to help IoT programming prerequisites.

REFERENCES

Z. Shelby and C. Bormann, 6LoWPAN: The Wireless Embedded Internet. John Wiley & Sons, 2009.

L. Atzori, A. Iera, and G. Morabito, "The Internet of Things: A Survey," Computer networks, vol. 54, no. 15, pp. 2787–2805, 2010.

N. Khalil, M. R. Abid, D. Benhaddou, and M. Gerndt, "Wireless Sensors Networks for Internet of Things," in Intelligent Sensors, Sensor Networks and Information Processing (ISSNIP), 2014 IEEE Ninth International Conference on. IEEE, 2014, pp. 1–6.

H. Al-Kashoash and A. H. Kemp, "Comparison of 6LoWPAN and LPWAN for the Internet of Things," Australian Journal of Electrical and Electronics Engineering, vol. 13, no. 4, pp. 268–274, 2017.

Z. Shelby, K. Hartke, and C. Bormann, "The Constrained Application Protocol (CoAP)," IETF RFC 7252, 2014.

A. S. Tanenbaum and D. J. Wetherall, Computer Networks: Pearson

New International Edition: University of Hertfordshire. Pearson Higher Ed, 2013.

L. S. Committee et al., "Part 15.4: Wireless Medium Access Control (MAC) and Physical Layer (PHY) Specifications for Low-Rate Wireless Personal Area Aetworks (LR-WPANs)," IEEE Computer Society, 2003.

S. Yinbiao and et al., "Internet of Things: Wireless Sensor Networks.

White Paper," International Electrotechnical Commission (IEC), 2014.

P. Reena and L. Jacob, "Hop-by-Hop versus End-to-End Congestion Control in Wireless Multi-Hop UWB Networks," in Advanced Computing and Communications, 2007. ADCOM 2007. International Conference on. IEEE, 2007, pp. 255–261.

S. Heimlicher, P. Nuggehalli, and M. May, "End-to-end vs. Hopbyhop Transport," SIGMETRICS Performance Evaluation Review, vol. 35, no. 3, pp. 59–60, 2007.

S. Heimlicher, M. Karaliopoulos, H. Levy, and M. May, "Endto-end vs. Hop-by-hop Transport under Intermittent Connectivity," in Proceedings of the 1st international conference on Autonomic computing and communication systems. ICST (Institute for Computer Sciences, Social-Informatics and Telecommunications Engineering), 2007, p. 20.

M. A. Kafi, D. Djenouri, J. B. Othman, A. Ouadjaout, and N. Badache,

"Congestion Detection Strategies in Wireless Sensor Networks: A

Comparative Study with Testbed Experiments," Procedia Computer Science, vol. 37, pp. 168–175, 2014.

X. Yin, X. Zhou, R. Huang, Y. Fang, and S. Li, "A Fairness-Aware Congestion Control Scheme in Wireless Sensor Networks," Vehicular

Technology, IEEE Transactions on, vol. 58, no. 9, pp. 5225-5234, 2009.

C.-Y. Wan, S. B. Eisenman, and A. T. Campbell, "CODA: Congestion Detection and Avoidance in Sensor Networks," in Proceedings of the 1st international conference on Embedded networked sensor systems. ACM, 2003, pp. 266–279. Y. Sankarasubramaniam, Ö. B. Akan, and I. F. Akyildiz, "ESRT: Event-to-Sink Reliable Transport in Wireless Sensor Networks," in Proceedings of the 4th ACM international symposium on Mobile ad hoc networking & computing. ACM, 2003, pp. 177– 188.

V. Michopoulos, L. Guan, G. Oikonomou, and I. Phillips, "DCCC6: Duty Cycle-Aware Congestion Control for 6LoWPAN Networks," in Pervasive Computing and Communications Workshops (PERCOM Workshops), 2012 IEEE International Conference on. IEEE, 2012, pp. 278–283.

V. S. Deshpande, P. P. Chavan, V. M. Wadhai, and J. B. Helonde,

"Congestion Control in Wireless Sensor Networks by using Differed Reporting Rate," in Information and Communication Technologies (WICT), 2012 World Congress on. IEEE, 2012, pp. 209–213.

C. Wang, B. Li, K. Sohraby, M. Daneshmand, and Y. Hu, "Upstream

Congestion Control in Wireless Sensor Networks through Cross-Layer Optimization," Selected Areas in Communications, IEEE Journal on, vol. 25, no. 4, pp. 786–795, 2007.

B. Hull, K. Jamieson, and H. Balakrishnan, "Mitigating Congestion in Wireless Sensor Networks," in Proceedings of the 2nd international conference on Embedded networked sensor systems. ACM, 2004, pp. 134–147.

S. Jaiswal and A. Yadav, "Fuzzy Based Adaptive Congestion Control in Wireless Sensor Networks," in Contemporary Computing (IC3), 2013 Sixth International Conference on. IEEE, 2013, pp. 433–438.

C. Sergiou, V. Vassiliou, and A. Paphitis, "Hierarchical Tree Alternative Path (HTAP) Algorithm for Congestion Control in Wireless Sensor Networks," Ad Hoc Networks, vol. 11, no. 1, pp. 257–272, 2013.

H.-S. Kim, J. Paek, and S. Bahk, "QU-RPL: Queue Utilization Based

RPL for Load Balancing in Large Scale Industrial Applications," in

Sensing, Communication, and Networking (SECON), 2015 12th Annual IEEE International Conference on. IEEE, 2015, pp. 265– 273.

A. P. Castellani, M. Rossi, and M. Zorzi, "Back Pressure Congestion Control for CoAP/6LoWPAN Networks," Ad Hoc Networks, vol. 18, pp. 71–84, 2014.

J.-M. Huang, C.-Y. Li, and K.-H. Chen, "TALONet: A Power-Efficient

Grid-Based Congestion Avoidance Scheme Using Multi-Detouring Technique in Wireless Sensor Networks," in Wireless Telecommunications Symposium, WTS 2009. IEEE, 2009, pp. 1–6.

H. A. A. Al-Kashoash, Y. Al-Nidawi, and A. H. Kemp, "CongestionAware RPL for 6LoWPAN Networks," in Accepted at Wireless Telecommunications Symposium (WTS), 2016. IEEE, 2016, pp. 1–6.

J. Wan, X. Xu, R. Feng, and Y. Wu, "Cross-Layer Active Predictive Congestion Control Protocol for Wireless Sensor Networks," Sensors, vol. 9, no. 10, pp. 8278–8310, 2009.

W.-w. Fang, J.-m. Chen, L. Shu, T.-s. Chu, and D.-p. Qian, "Congestion

Avoidance, Detection and Alleviation in Wireless Sensor Networks," Journal of Zhejiang University SCIENCE C, vol. 11, no. 1, pp. 63–73, 2010.

J.-P. Sheu and W.-K. Hu, "Hybrid Congestion Control Protocol in

Wireless Sensor Networks," in Vehicular Technology Conference, 2008. VTC Spring 2008. IEEE. IEEE, 2008, pp. 213–217.

J. Kang, Y. Zhang, and B. Nath, "TARA: Topology-Aware Resource Adaptation to Alleviate Congestion in Sensor Networks," Parallel and Distributed Systems, IEEE Transactions on, vol. 18, no. 7, pp. 919–931, 2007.

J. P. Sheu, C. X. Hsu, and C. Ma, "A Game Theory Based Congestion

Control Protocol for Wireless Personal Area Networks," in Computer Software and Applications Conference (COMPSAC), 2015 IEEE 39th Annual, vol. 2, July 2015.

C. Ma, J.-P. Sheu, and C.-X. Hsu, "A Game Theory Based Congestion Control Protocol for Wireless Personal Area Networks," Journal of Sensors, vol. 2016, 2015.

H. M. A. Fahmy, "Simulators and Emulators for WSNs," in Wireless Sensor Networks. Springer, 2016, pp. 381–491.

P. Levis, S. Madden, J. Polastre, R. Szewczyk, K. Whitehouse, A. Woo, D. Gay, J. Hill, M. Welsh, E. Brewer et al., "TinyOS: An Operating System for Sensor Networks," in Ambient intelligence. Springer, 2005, pp. 115–148.

A. Dunkels, B. Grönvall, and T. Voigt, "Contiki - a Lightweight and Flexible Operating System for Tiny Networked Sensors," in Local Computer Networks, 2004. 29th Annual IEEE International Conference on. IEEE, 2004, pp. 455–462.

A. Dunkels, "Contiki: Bringing IP to Sensor Networks," ERCIM News, no. 76, 2009.

A. Dunkels, J. Eriksson, N. Finne, and N. Tsiftes, "Powertrace: Network-level Power Profiling for Low-power Wireless Networks," 2011.

E. Baccelli, O. Hahm, M. Gunes, M. Wahlisch, and T. C. Schmidt, "RIOT OS: Towards an OS for the Internet of Things," in Proceedings of the 32nd IEEE International Conference on Computer Communications (INFOCOM). IEEE, 2013, pp. 79–80.

H. Will, K. Schleiser, and J. Schiller, "A Real-Time Kernel for Wireless Sensor Networks Employed in Rescue Scenarios," in IEEE 34th Conference on Local Computer Networks (LCN 2009). IEEE, 2009, pp. 834–841.

P. Levis and N. Lee, "TOSSIM: A Simulator for TinyOS Networks," UC Berkeley, September, vol. 24, 2003.

F. Osterlind, A. Dunkels, J. Eriksson, N. Finne, and T. Voigt, "CrossLevel Sensor Network Simulation with COOJA," in Local Computer Networks, Proceedings 2006 31st IEEE Conference on. IEEE, 2006, pp. 641–648.

F. Österlind, J. Eriksson, and A. Dunkels, "Cooja TimeLine: a Power Visualizer for Sensor Network Simulation," in Proceedings of the 8th ACM Conference on Embedded Networked Sensor Systems. ACM, 2010, pp. 385–386. I. T. Downard, "Simulating Sensor Networks in NS-2," DTIC Document, Tech. Rep., 2004.

T. R. Henderson, M. Lacage, G. F. Riley, C. Dowell, and J. Kopena,

"Network Simulations with the ns-3 Simulator," SIGCOMM demonstration, vol. 15, p. 17, 2008.

G. Simon, P. Volgyesi, M. Maróti, and Á. Lédeczi, "Simulationbased optimization of communication protocols for large-scale wireless sensor networks," in IEEE aerospace conference, vol. 3, 2003, pp. 1339–1346.

X. Chang, "Network simulations with OPNET," in Proceedings of the 31st conference on Winter simulation: Simulation—a bridge to the future-Volume 1. ACM, 1999, pp. 307–314.

A. Varga, "The OMNeT++ Discrete Event Simulation System," in Proceedings of the European simulation multiconference (ESM'2001), 2001, pp. 185–192.

C. T. Ee and R. Bajcsy, "Congestion Control and Fairness for Manyto-One Routing in Sensor Networks," in Proceedings of the 2nd international conference on Embedded networked sensor systems. ACM, 2004, pp. 148–161.

M. Zawodniok and S. Jagannathan, "Predictive Congestion Control

Protocol for Wireless Sensor Networks," Wireless Communications, IEEE Transactions on, vol. 6, no. 11, pp. 3955–3963, 2007.

S. Chen and Z. Zhang, "Localized Algorithm for Aggregate Fairness in Wireless Sensor Networks," in Proceedings of the 12th annual international conference on Mobile computing and networking. ACM, 2006, pp. 274–285.

S. Chen and N. Yang, "Congestion Avoidance Based on Lightweight

Buffer Management in Sensor Networks," Parallel and Distributed Systems, IEEE Transactions on, vol. 17, no. 9, pp. 934–946, 2006.

M. M. Monowar, M. O. Rahman, and C. S. Hong, "Multipath Congestion Control for Heterogeneous Traffic in Wireless Sensor Network," in Advanced Communication Technology, 2008. ICACT 2008. 10th International Conference on, vol. 3. IEEE, 2008, pp. 1711–1715.

G. Wang and K. Liu, "Upstream Hop-by-Hop Congestion Control in

Wireless Sensor Networks," in Personal, Indoor and Mobile Radio Communications, 2009 IEEE 20th International Symposium on. IEEE, 2009, pp. 1406–1410.

M. M. Alam and C. S. Hong, "CRRT: Congestion-Aware and RateControlled Reliable Transport in Wireless Sensor Networks," IEICE transactions on communications, vol. 92, no. 1, pp. 184–199, 2009.

P. Thubert, "Objective Function Zero for The Routing Protocol for Low-Power and Lossy Networks (RPL)," RFC 6552, 2012.

O. Gnawali and P. Levis, "The ETX Objective Function for RPL,"

Internet Draft: draft-gnawali-roll-etxof-00, 2010.

W. Tang, X. Ma, J. Huang, and J. Wei, "Toward improved rpl: A congestion avoidance multipath routing protocol with time factor for wireless sensor networks," Journal of Sensors, vol. 2016, 2015.

P. O. Kamgueu, E. Nataf, T. D. Ndié, and O. Festor, "Energy-Based Routing Metric for RPL," [Research Report] RR-8208, INRIA, p. 14, 2013.

M. A. Lodhi, A. Rehman, M. M. Khan, and F. B. Hussain, "Multiple Path RPL for Low Power Lossy Networks," in Wireless and Mobile (APWiMob), 2015 IEEE Asia Pacific Conference on. IEEE, 2015, pp. 279–284.

M. Ha, K. Kwon, D. Kim, and P.-Y. Kong, "Dynamic and Distributed Load Balancing Scheme in Multi-Gateway based 6LoWPAN," in Internet of Things (iThings), 2014 IEEE International Conference on, and Green Computing and Communications (GreenCom), IEEE and Cyber, Physical and Social Computing (CPSCom), IEEE. IEEE, 2014, pp. 87–94.

X. Liu, J. Guo, G. Bhatti, P. Orlik, and K. Parsons, "Load Balanced Routing for Low Power and Lossy Networks," in 2013 IEEE Wireless

Communications and Networking Conference (WCNC). IEEE, 2013, pp. 2238–2243.

J. Guo, X. Liu, G. Bhatti, P. Orlik, and K. Parsons, "Load Balanced Routing for Low Power and Lossy Networks," Jan. 21 2013, US Patent App. 13/746,173.

W. Tang, Z. Wei, Z. Zhang, and B. Zhang, "Analysis and Optimization Strategy of Multipath RPL Based on the COOJA Simulator," International Journal of Computer Science Issues (IJCSI), vol. 11, no. 5, pp. 27–30, 2014.

H. Al-Kashoash, M. Hafeez, and A. Kemp, "Congestion Control for 6LoWPAN Networks: A Game Theoretic Framework," IEEE Internet of Things Journal, 2017.

H. A. Al-Kashoash, H. M. Amer, L. Mihaylova, and A. H. Kemp, "Optimization Based Hybrid Congestion Alleviation for 6LoWPAN Networks," IEEE Internet of Things Journal, 2017.

H. A. Al-Kashoash, F. Hassen, H. Kharrufa, and A. H. Kemp, "Analytical Modelling of Congestion for 6LoWPAN Networks," ICT Express, 2018.

T. Zheng, A. Ayadi, and X. Jiang, "TCP over 6LoWPAN for Industrial Applications: An Experimental Study," in New Technologies, Mobility and Security (NTMS), 2011 4th IFIP International Conference on. IEEE, 2011, pp. 1–4.